

Youth CAMP Clearance System (YCCS)

Training Slide Deck – CAMP Personnel Administrator

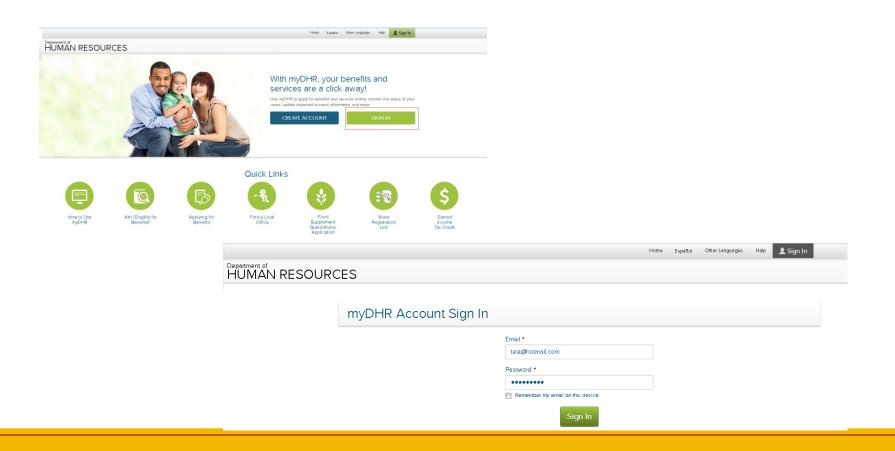
April 26, 2017



Registration / Login – in myDHR website



- Camp Personnel Administrator Applicants register online with myDHR. (Will be able to see only public view until DHR Admin completes access setup step)
- Camp Personnel Administrator passes on their Login Id (email address) to DHMH Admin -Linda.rudie
- DHR Admin sets up Access for Camp Personnel Administrators and sends email for confirmation
- Camp Personnel Administrators Login to myDHR and will now be able to view their Camp Information







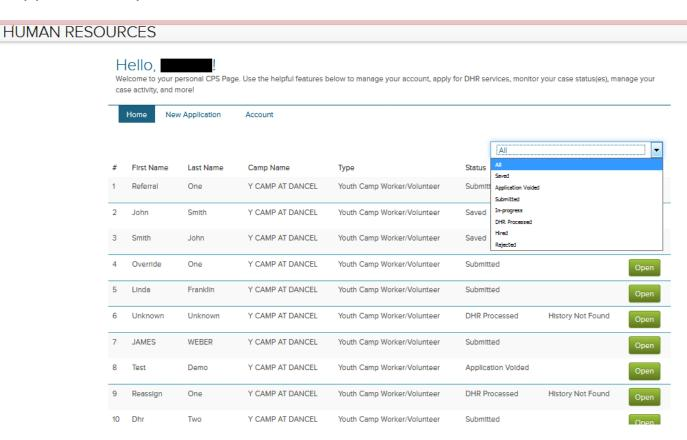
• CAMP Admin logs in to myDHR portal



		H	Home	Español	Other Languages	Help	👤 Sign In
Department of HUMAN RESOURCE	CES						
	myDHR Account Sign In						
		Email •					
		test@hotmail.com					
		Password *					
		Remember my email on this device					
		Sign In					

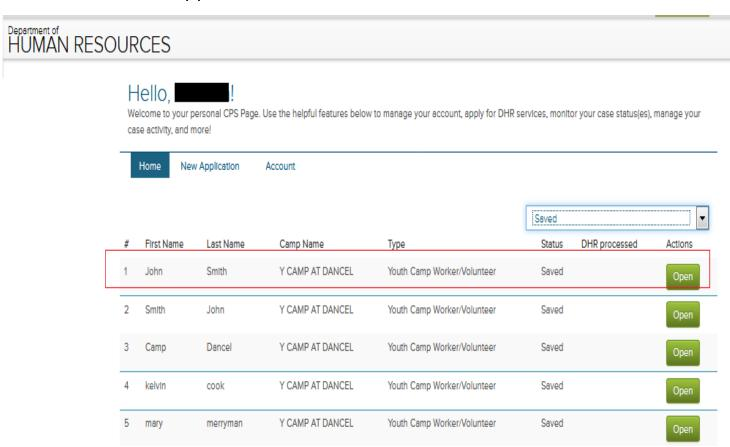


 CAMP Personnel Administrator logs in to view Applications in his/her Queue>Displays all Applications by Status





Filter for SAVED Applications and Clicks OPEN

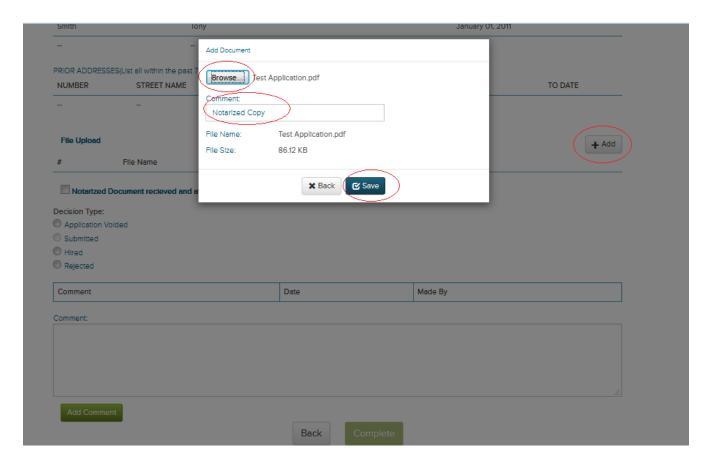




Hello, Welcome to your personal CPS Page. Use the helpful features below to case activity, and more!	o manage your account, apply for DHR services, monitor your case status(es), manage your
Home New Application Account	
Part 1: PURPOSE OF SEARCH A. RELEASE TO SELF:	Application Number: C201744341
1. To determine if I have been found responsible for an "indicated" of	lisposition for a child abuse or neglect investigation.
2. To determine if I have any remaining appeal rights.	
B. RELEASE TO AN AGENCY/INDIVIDUAL RELATED TO: Application Type	
cps camp employee	
County	City
Howard County	ELLICOTT CITY
Agency/Individual Name	Name Of Agency Representative
Y CAMP AT DANCEL	Camp Admin
Agency Address	Representative's Phone Number
4331 MONTGOMERY RD	3213213213
Representative's Email	
ramukodali@hotmail.com	
Have you lived in MaryLand in the past? Yes No If Yes to either question, from what years	Have you worked or volunteered in MaryLand in the past? Yes No
2000-2011	



 Clicks ADD to upload the Notarized Copy of the Application and other relevant files>Browse for the file>Enter comments>Click SAVE





 Selects the Checkbox Notarized Document received and attached > selects the Submitted radio button>Enters Comments>Clicks Complete to submit the application for DHR processing

					PRIOR ADDRESSES(List all Within the past 7 years in Maryland.)									
	NUMBER	STREET NAME	CITY	STATE	ZIP CODE	FROM DATE	TO DATE							
	-	-		-	-									
	File Upload							+ Add						
	# File Name			Comme	ents									
	1 Test Applic	eation.pdf		Notarize	ed Copy		Open							
\subseteq	Notarized Docum	nent recleved and attached												
	Decision Type:													
	Application Voided	\												
	Submitted													
(Hired	/												
1	Rejected													
	Comment)ate	N	Made By								
ı														
	omment:													
	Submitting for DHR P	rocessing												
	<u> </u>													
								.:1						
	Add Comment													
				Back	Complete									



 Option to void the Application or Hire or Reject the Applicant directly without submitting the application for DHR processing

